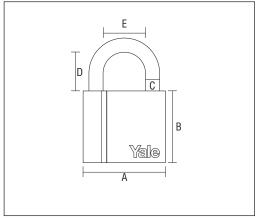


# P110/30/117/1/H Padlock & Hasp







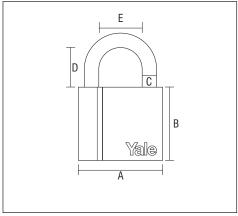
Model	Α	В	С	D	E
<b>P110</b> /30/ <b>117</b> /1/H	30mm	27.3mm	4.8mm	17mm	16mm

- Hasp 90mm black
- · Solid brass padlock
- · Self latching with double locking

#### P120/40-50/123/1/H Padlock & Hasp







Model	Α	В	С	D	E
<b>P120</b> /40/ <b>123</b> /1/H	39.7mm	40.2mm	7.9mm	27mm	29.2mm
P120/50/123/1/H	59.7mm	40.2mm	7.9mm	27mm	29.2mm

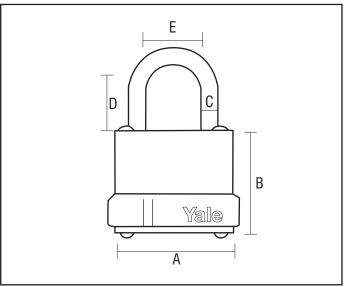
- This handy 40-50mm padlock and hasp provide a sturdy deterrent against attack
- · Not suitable for outdoor environments
- · Hasp 120mm black
- · Solid brass padlock
- · Self latching with double locking



# P125/40/122/1/H Padlock & Hasp








Model	Α	В	С	D	E
<b>P125</b> /40/ <b>122</b> /1/H	44mm	36.1mm	6.4mm	25mm	20.2mm

- Hinged hasp 120mm black
- · Laminated padlock with enhanced corrosion resistance
- · Multi layered steel body
- Chrome plate hardened steel shack
- · Self latching and double ball locking



#### P720 Handy Security Wall/Floor Anchor



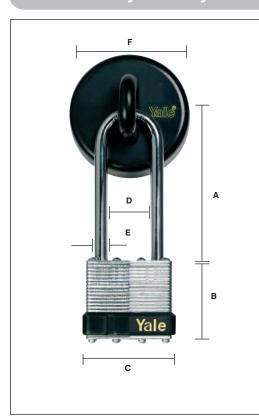


- · Steel body anchor
- · Handy laminated padlock
- · Suitable for brick and concrete floor
- 2 concealed fixing points for enhanced security and to prevent tampering

Model	Qty	Α	В	С	D	Е	F
<b>P720</b> /60/ <b>23</b> /1	1	63mm	37mm	40mm	20mm	6mm	55mm

# **P710** Handy Security Shed Anchor






- · Steel body anchor
- · Handy laminated padlock
- · Suitable for sheds anchoring to wood
- 2 concealed fixing points for enhanced security and to prevent tampering

Model	Qty	Α	В	С	D	E	F
<b>P710</b> /60/ <b>23</b> /1	1	63mm	37mm	40mm	20mm	6mm	55mm



#### P820 General Security Wall/Floor Anchor






- · Steel body anchor
- · General purpose laminated padlock
- · Suitable for brick and concrete floor
- 2 concealed fixing points for enhanced security and to prevent tampering

Model	Qty	Α	В	С	D	E	F	
P820/100/60/1	1	63mm	37mm	40mm	20mm	6mm	55mm	

#### P810 General Security Shed Anchor






- · Steel body anchor
- · General purpose laminated padlock
- · Suitable for sheds anchoring to wood
- 2 concealed fixing points for enhanced security and to prevent tampering

Model	Qty	Α	В	С	D	Е	F
P810/100/60/1	1	63mm	37mm	40mm	20mm	6mm	55mm
P810/100/60/2	2	63mm	37mm	40mm	20mm	6mm	55mm

# High security wall/Floor steel anchor

# **P920** General Security Shed Anchor





- Steel body anchor
- High security laminated padlock
- · Corrosion resistant padlock
- 4 concealed fixing points for enhanced security and to prevent tampering



#### Cables







- Vinyl coated for maximum weather protection
- Long & flexible, allowing several items to be locked together
- For securing bicycles, lawn mower, ladders, garden furniture when used with a security anchor
- Available in three thicknesses and several lengths

Model	Thickness	Length
PCBL/8/2/1	8mm	2 metres
PCBL/8/3/1	8mm	3 metres
PCBL/8/5/1	8mm	5 metres
PCBL/12/2/1	12mm	2 metres
PCBL/12/3/1	12mm	3 metres
PCBL/15/3/1	15mm	3 metres